Data Sheet



Battery Capacity Analyzer with record storage Model 603B

The 603B handheld battery capacity analyzer tests 6 and 12 volt sealed lead acid batteries with capacities up to 100 ampere hour (Ah). Test results include voltage, state of charge, and internal resistance. This analyzer also features a built-in USB port and internal memory to store battery information, test configuration, and measurement results for up to 50 batteries.

Application

Ideal choice for testing sealed lead acid batteries commonly used in intrusion detection, fire alarm, security camera, access control, industrial control and other battery backup systems.

Fast results

Getting battery measurement results fast is critical in the field. Immediately upon connection, the 603B measures and displays open battery voltage. Battery voltage under load, state of charge and internal resistance are determined within seconds, by simply entering the battery ampere hour (Ah) rating. Additionally, the 603B features a charger circuit test for a complete evaluation of the battery system.

Measurement recording

Battery maintenance programs typically include periodic testing and record keeping. The 603B stores battery measurement data to internal memory for up to 50 batteries tracked by serial number. Information like test date, test time, building name, panel location and system type are also recorded. The 603B includes computer software to pre-configure the analyzer before field testing. Once the analyzer is configured, simply select the building record, verify the battery serial number and start the test. This saves time while minimizing data entry errors and simplifies compiling inspection data for an unlimited number of battery records.



Model	603B	601B	600B
Powered by battery under test	\checkmark	\checkmark	\checkmark
Test 6 and 12 volt batteries	\checkmark	\checkmark	I2 V only
Instant on with voltage reading	\checkmark	\checkmark	\checkmark
Fast test cycle time	\checkmark	V	\checkmark
State of charge (SOC) %	\checkmark	\checkmark	\checkmark
Open and loaded voltage	V	V	\checkmark
Battery internal resistance (IR) test		\checkmark	\checkmark
Charger circuit test with open and loaded voltage	\checkmark		
DC load test	V		
Record mode for storing test configurations and results	V		
Removable test leads	\checkmark		

www.bkprecision.com

Battery Capacity Analyzer with record storage Model 603B

Front panel



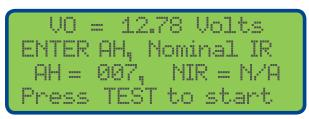
set is for connecting to smaller tab terminals and one for larger screw terminal batteries.

10

Charger adapters

Operation highlights

Quick test mode



Simply enter the battery's Ah value and press the Test button.

< BAT	TTERY	' QUIC	ск те	EST>
UO:	: 12.	77	soc:	90%
UL.	: 12.	28		
IR	: 2	4mΩ	RS:	N/A

Results display in seconds and include the following:

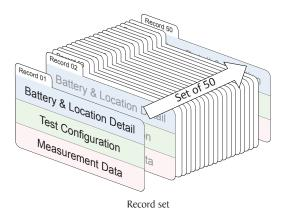
VO	Voltage open
VL	Voltage loaded
IR	Internal resistance
SOC	State of charge percent remaining

The last settings used are stored in memory to support quick testing of batteries of the same type.

<batt< th=""><th>ERY QUI</th><th>CK TEST></th><th></th></batt<>	ERY QUI	CK TEST>	
UO:	12.66	SOC: 90%	č,
ULs	12.22		
IR :	2SmQ	RS: PASS	

By providing the nominal internal resistance (NIR), the pass/fail indicator makes it easy to identify a battery that has reached the end of its useful life.

Built-in database



The 603B stores battery and location details, test configuration, and measurement data within the 50 battery records available in the unit. These records are easily transferred to a computer, which allows for storage of an unlimited number of record sets.

Setting				y Analyze												
ioniguation lable	Result late															
1	Dela Calego y Ref	A.G.M.			Value :	*										
Receive CotaTable		20121			10.04											_
	cord Cate_Time		Euliding	Location			nb Maszlature									
and the second se			84,1				Postplane	41.1								
Export Database			84,5	18.0		DATION		-	60	GB Battern	(Capacil)	Analyzer v	er 2.0			
		125421	84,1	P8.02		10-011-01		2								
and the second sec			84,1	PRIC		Same ra		11	Tend Tena							
Import Database			84.2				reventions	41.	1957, 2014						_	-
			952			50985		1		1923		ACCOM.			12.00	
Expert Excel			802			10140	Page 1	11	80	100.0		24520	Readers.	20	1120	-
Exportation			84,2					-		195.07		TATION	Repartment		1130	
			86,2		- 1				907	199.0	2	Select	Providence	10	12.00	
Open IR Chart			84.2				7.62	-	80.2	610		1000	Anyarismir	25	1330	
opericourt	384524	10010	812	0.00		MES	7,64	-	812	53.0		209CT	Canada	22	13.20	
	334/0/4	1412-25	102	0.10		1000	Press'ons		912	613/3		2048	Tutte	10	12.00	
Clear Data Table		142010	10.2			MUSE		28	80	653-0		bes 'bu	Tame	20	13.30	
			84.2			1072			95.2	513/3		20170	Tunn	12	12.00	
			842						90	813,0		100'00	Terms.	20	1330	
			812			14070			DK2	63.0		367%	Tune	20	13.30	
		14 Sector	81.2	0.00		6100			m.)	P1 1/1		201700	Tump	10	1130	
									ec.	F(3,0	1	562762	Revelation	20	1330	
		-			_			_	.ex,z	PU323		201730	Bouwfork	25	13.30	
									90	FL3/5		581%	Reveforic	29	6530	
· ·								a 14	0(3	PULL		20178	Povedonia	20	1330	
Configu	ratior	1 50	reei	n				1 ×	90	FC3/5		564.96	Foundance	29	1230	
ungu	iunoi		icei						00	P13.7	*	502762	Prumborie	20	4330	
0								÷.		PU127		201700	Poundance	20	11.30	
									80	PLACE N	*	SECTO	Providence	20	1530	

Application software

Used to upload and download record sets. Edit and save records in row and column format. Resulting measurement data can be viewed or exported in spreadsheet format for detailed analysis.

Internal resistance

	Data S	aved	
UO:	12.82	SOCa	98%
ULs	12.31	TMP:	25
IR:	24mΩ		

The internal resistance (IR) is a useful indicator of the battery's health. As the battery reaches its end of life, the IR will ramp up quickly, which reduces the battery capacity and the amount of current available. In Record mode the IR measurement is recorded in the 603B memory and can be uploaded to a computer for later analyses.

Operation highlights

Temperature record

	Adjust	TMP:	.ž. 17.
UO:	12.82	SOC:	98%
UL:	12.31	TMP:	23
IR:	24mΩ	RS:	PASS

Keeping records of the battery's operating environment such as temperature is helpful for understanding the battery's life. The 603B records the predefined temperature and prompts the user for adjustment after the test is completed.

State of Charge (SOC) profiles

*Setting	120	SOC	#1
Setting	120	SOC	#2
Setting	120	SOC	#8
Setting	60	SOC	#4 +

SOC F	ho	file - SOC1
÷100%		12.8000
98%		12.658V
88%		12.S00V

SOC profile tables are used to evaluate the battery's state of charge. One default and 3 user-configurable tables are available for characterizing 6 V and 12 V batteries. The user defined tables allow advanced users to tune the 603B to meet their specific needs.

State of Charge (SOC) weighting



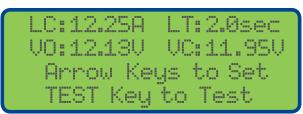
When the battery's internal resistance (IR) is above the user-set nominal value, the open voltage measurement no longer results in an accurate SOC value. The 603B uses weighted values to more accurately represent the SOC. This feature can be enabled by the user and its state is recorded in Record mode.

Charge circuit testing

< CH	ARGER	TEST>
000:	13.74	
LOUS	13.42	REC:001
Press	TEST	or CANCEL

Both the open voltage (VO) and the voltage under load (VL) are displayed to provide additional information about the charger regulator circuit. Using Record mode enables storage of results to internal memory. An adapter is included to make it easy to connect to standard tab-type charger circuits.

Load test mode



At the core of the 603B is a programmable DC electronic load. This load can be programmed in the field to test control panel outputs or end of line output circuits. Load current can be set from 0.5 to 10 Amps and the time can be set from 0.5 to 5.0 seconds. Open and loaded voltage is displayed after the test is completed.

Closed case calibration and firmware updates

→Voltage Calibration Current Calibration Load Calibration

The 603B can be calibrated by the user through the USB port using a computer and reference power supply. Firmware updates are also installed via the USB port.

Specifications

		603B
Displayed		
	VO	Voltage open
	VL	Voltage loaded
Quick Test Mode	IR	Internal resistance
	SOC	State of charge percentage
	RS	Resistance status, pass/fail user configured
	VO	Voltage open
	VL	Voltage loaded
	IR	Internal resistance
Record Mode	SOC	State of charge percentage
	SOT	SOC table used for test
	Tmp	User provided temperature
	RS	Resistance status, pass/fail user configured
Recorded	1	
	Rec	Record number
	Dat	Date
	Tme	Time
	Bld	Building
	Loc	Location
	Тур	Type of system
	Ser	Battery serial number
	Mfd	Battery manufacturer or in-service date
	Tmp	User provided temperature
	V	Battery voltage (as labeled)
Data	Ah	Battery ampere hour (as labeled)
	VO	Voltage open
	VL	Voltage loaded
	RC	Remaining capacity (SOC)
	NIR	Nominal internal resistance used for test
	IR	Measured internal resistance
	OCV	Open charger voltage
	LCV	Loaded charge voltage
	WEI	Weighting state during test, Y or N
	SOT	SOC table used for test
	SOV	SOC voltage used for test
Accuracy		
Voltage		0.2% ±10 mV
Current		0.2% ±10 mA
Resistance (I	R)	5% ±I mΩ

Range					
Open voltage	5.5	V to 30 V			
	Battery test	5.5 V to 6.8 V			
6 Volts	Charge circuit test	5.5 V to 8.5 V			
	Battery test	8 V to 14 V			
12 Volts	Charge circuit test	8 V to 17 V			
	Battery test	N/A			
24 Volts	Charge circuit test	16 V to 28 V			
Current	I A to I0 A				
Resistance (IR)	I m Ω to 100 m Ω				
Setting					
Voltage (record mode)		5 V, 12 V			
Ah (record mode)	I Ah – 10	0 Ah in I A steps			
Current (load test mode)	0.5 A to 1	0 A in 0.5 A steps			
Time (load test mode)	0.5 sec to 5	sec in 0.5 sec steps			
Nominal Internal Resistance (NIR)	N/A, 0.1 mΩ to 199 mΩ				
Temperature (record mode)	Us	er settable			
Real Time Clock	\checkmark				
Data Time Log	\checkmark				
Cycle Time	≤ 5 seconds, typical				
Battery Load current	0.1 C based on Ah value entered by user				
	2 default tables, one for 6 and one for 12 V				
SOC tables	3 user configurable tables for 6 V				
	3 user config	urable tables for 12 V			
Battery Charger Circuit Test	Quick Test mode	Measurement data is displayed but not recorded			
6, 12 or 24 Volt Charger Circuits	Record mode	Records open and loaded charger circuit voltage			
Pass / Fail	Optional, calculated	based on user provided NIR			
General					
Internal Memory	5	0 records			
Minimum Operating Voltage		5.5 V			
Minimum Operating Current	0.45 A with	back light on, typical			
Display	20 x 4 LC	D with back light			
Remote Communication	USB (Cable (type B)			
Test Leads Type	D	etachable			
Storage Temperature	-10 ^c	° C to 70° C			
Dimensions (W x H x D)	2.91" x 10.44" x 2	.28" (74 x 265.1 x 58 mm)			
Weight	2.65	5 lbs (1.2 kg)			
Warranty	(One year			
Included Accessories	adapter for testing	two sets alligator test leads, charger circuit, test report, nual available for download.			