

## **WAVECOM® W-PCIe**





W-PCle offers two completely independent Digital Down Converter inputs (DDC) at IF and AF level, ideally suited for connection to narrow and broadband receivers and wideband down converters. With two lines of simultaneous and independent decoding on one card, W-PCle delivers a modern and compact solution with various interfaces in hardware and software and includes all functionalities of W-CODE.

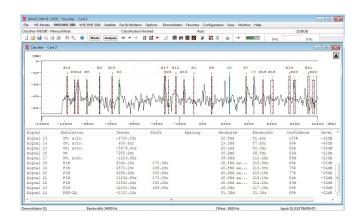


The Preferred Hardware Decoder

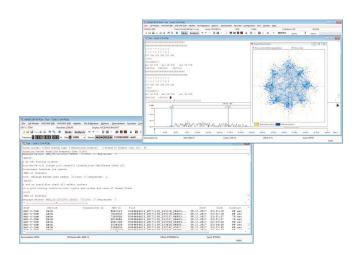


#### W-PCle Features and Facts

- W-PCIe offers two high-quality DDC inputs with wideband frequency range. The DDCs extract the narrowband signal of interest from a broadband input signal. The extracted signal is then used for further analysis, decoding and recording.
- W-PCIe card does not need a USB license dongle. The key is integrated in the card.
- W-PCIe provides all functions required to analyze, decode, record and process radio data communications throughout the radio spectrum from HF, VHF, UHF to SHF.
- W-PCIe includes all functionalities of W-CODE.
- Two lines of decoding on one card: genuine simultaneous dual channel decoding of two different signals.
- W-PCIe supports automatic classification, code check, demodulation and decoding to content level (text, live voice and image etc.) of signals and predefined unknown signals.
- The easy-to-use graphical user interface (GUI) with well-structured pulldown menus allows an operator to rapidly become familiar with W-PCIe.
- ♦ A W-PCle card may be controlled from anywhere via the Internet, an Ethernet LAN or a W-LAN.
- W-PCIe supports remote control from other applications using third party software with TCP/IP and XML.
- W-PCIe card can be used as a wideband signal recorder with direct antenna or 70 MHz IF connection.
- The implementation of complex systems for monitoring is limited only by the performance of the hardware and software.
- System components can be individually configured according to the requirements of the customer.



Classifier-WB display containing 24 identified signals



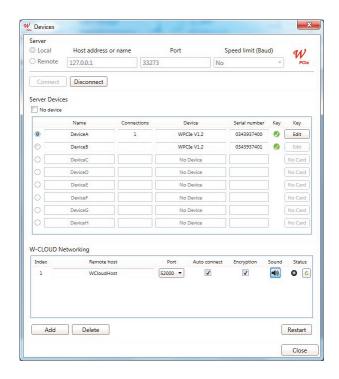
Simultaneous dual channel decoding on one W-PCle card: STANAG-4285 on AFIF#2 (channel 2) and SAT-C-TDM on IF70#1b (channel 1)

The Preferred Hardware Decoder



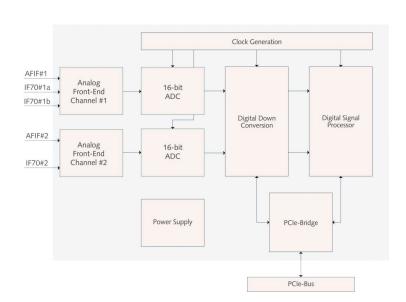
#### **Signal Sources and Devices**

- ◆ The application processing the input from W-PCle is the same as W-CODE. The Device Selector supports a great number of input interfaces and devices. W-PCle supports dual IF inputs from 0 – 25 MHz or 70 MHz +/-17.5 MHz
- W-PCle is a universal signal interface and may be installed in any PC with PCle x1 card slots
- A number of other interfaces, e.g. SDR I/Q data or digital TCP/ IP input streams using W-CLOUD, IP-PXGF, Virtual Audio Cable (VAC) or WiNRADiO Digital Bridge Virtual Sound Card (VSC) are also available with W-PCIe



Device Selector in W-PCIe: one card is listed as two decoder instances for simultaneous decoding

 W-PCIe is configured with two independent Digital Down Converters (DDC) corresponding to the well-known Software Defined Radio (SDR) technology

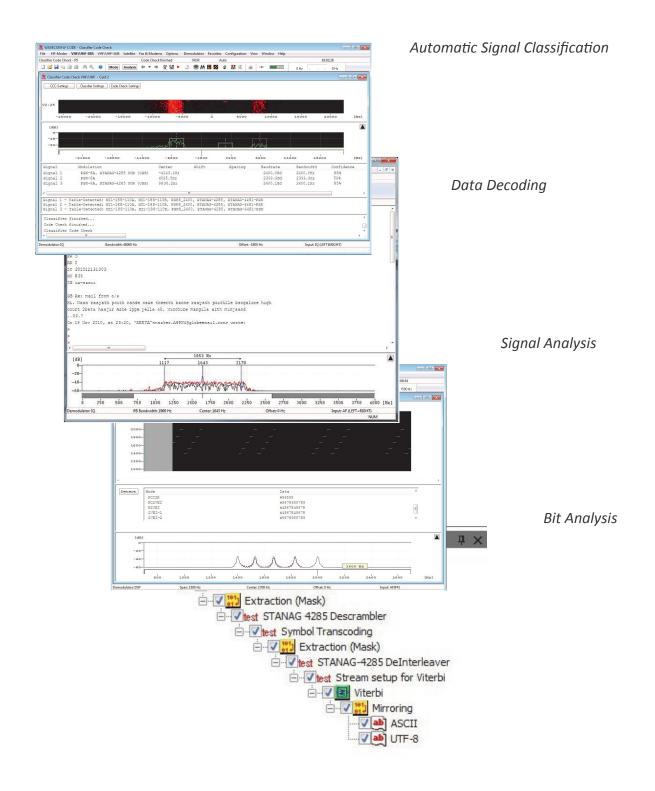


W-PCIe block diagram





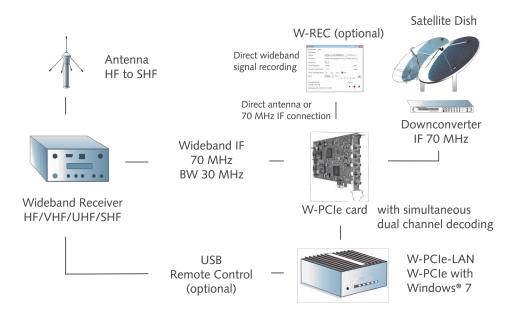
## **Wide Range of Application**



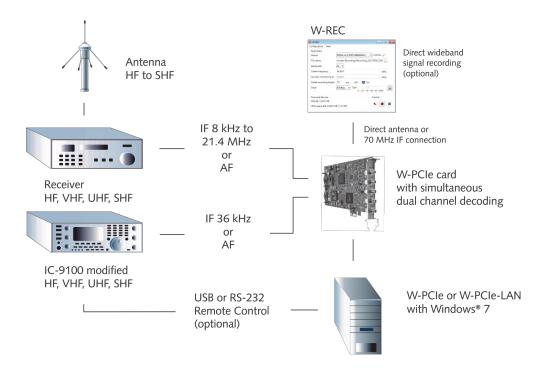
The Preferred Hardware Decoder



## **Practical Application**



W-PCIe and wideband receiver configuration with optional direct wideband recording W-REC



W-PCIe and IF or AF configuration with direct wideband recording W-REC

The Preferred Hardware Decoder

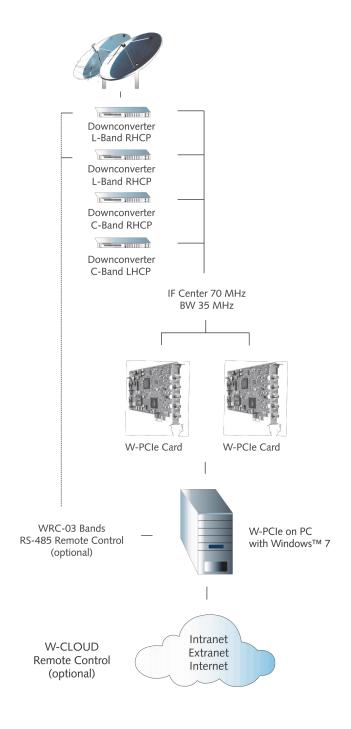


#### **Satellite Application**

Inmarsat monitoring is an integral part of the wide range of modes available for the Wavecom suite of decoders. W-PCIe decoder functions include

- Real-time voice (Inmarsat B and M), data and fax decoding
- ♦ SAT-AERO decoding
- Remote control interface enabling customers to build their own customized monitoring system
- Output can be fed to optional W-SATemail decoder

The Inmarsat system covers four ocean regions, each served by a satellite. A Network Coordination Station (NCS) in each region assigns a free traffic frequency, timeslot or logical channel to the session between the Mobile Earth Station (MES) and the Land Earth Station (LES). After the session has terminated, the frequency, time slot or logical channel is returned to the common resource pool.



# W-PCle The Preferred Hardware Decoder



#### W-PCIe Card Specifications and Technical Data

Inputs	AFIF#1 and AFIF#2	IF70#1a, IF70#1b and IF70#2
Connector	SMA female	SMA female
Frequency range	50 Hz to 25 MHz	52.5 MHz to 87.5 MHz (SAW filter)
Bandwidth	5 kHz to 500 kHz	5 kHz to 500 kHz
Frequency raster DDC	1.0 Hz	1.0 Hz
Signal level	2 mVrms to 0.5 Vrms 20 mVrms to 2.5 Vrms with 20 dB attenuator (jumpered)	20 mVrms to 2.5 Vrms
Input impedance	> 1 kOhm	50 Ohm
Input max sampling rate	92.16 MHz	92.16 MHz
Input sampling rate jitter	1 ps (RMS 12 kHz to 20 MHz)	1 ps (RMS 12 kHz to 20 MHz)
Available for mode group	HF / VHF / UHF / Fax and Modem	HF / VHF / UHF / SAT

Card type	Half-size PCIe card (PCI Express)	
Number of concurrent, independent inputs	2 AFIF#1 or IF70#1a or IF70#1b -with- AFIF#2 or IF70#2	
Dimensions (L x W x H)	168 x 106 x 22 mm	
Weight	0.15 kg	
Power requirement (typical values)	+3.3V max. 1.0 A +12V max. 0.5 A	
Bus interface	PCIe x1 Link 2 Gbit/s	
Operating temperature range	0 °C to 50 °C	
Case temperature range	0 °C to 55 °C	
Storage temperature range	0 °C to 70 °C	
Relative humidity	10 to 90 % (non-condensing)	
A/D converter	AD9268 dual 16 bit ADC	
Dynamic range	> 60 dB	
Digital down converter DDC	FPGA Cyclone IV 55K	
DSP	TI DSP320C6454	
Watchdog for on-board generated voltages	Yes	
Conformity	CE (14001 RoHs	

#### The Preferred Hardware Decoder



Since thirty years Wavecom Elektronik AG has developed, manufactured and distributed high quality devices and software for the decoding and retrieval of information from wireless data communication in all frequency bands. The nature of the data com-

munication may be arbitrary, but commonly contains text, images and voice. The company is internationally established within this industry and maintains a longstanding, world-wide network of distributors and business partners.

#### **Product Information**

Products	http://www.wavecom.ch/product-summary.php
Datasheets	http://www.wavecom.ch/brochures.php
Specifications	http://www.wavecom.ch/product-specifications.php
Documentation	http://www.wavecom.ch/manuals.php
Online help	http://www.wavecom.ch/content/ext/DecoderOnlineHelp/default.htm
Software warranty	One year free releases and bug fixes, update by DVD
Hardware warranty	Two years hardware warranty
Prices	http://www.wavecom.ch/contact-us.php

#### **System Requirements and Ordering Information**

	Minimum	Recommended
CPU	P4 Dual-Core 2.4 GHz	Core i5 or Core i7 2.8 GHz
Memory	2 GB RAM	4 - 8 GB RAM
OS	Windows XP	Windows 7 32-bit or Windows 7 64-bit

Product Code	Description
WPCIE	Dual channel PCI Express x1 bus PC card with decoder software on an in-card license
WPCIESW	Decoder software on an in-card license. Software only, W-PCIe card not included
WHWL2	Second license for simultaneous decoding. Available for W-PCI and W-PCIe cards

#### **Distributors and Regional Contacts**

You will find a list of distributors and regional contacts at http://www.wavecom.ch/distributors.php



WAVECOM ELEKTRONIK AG, Hammerstrasse 8

8180 Buelach, Switzerland

Phone +41 44 872 70 60 Fax +41 44 872 70 66

E-Mail: sales@wavecom.ch Internet: www.wavecom.ch

© WAVECOM® ELEKTRONIK AG - Brochure 2018 - All rights reserved

Microsoft, Encarta, MSN and Windows are either registered trademarks or trademarks of Microsoft Corporation in the United States and/or other countries. WiNRA-DiO® is a registered trademark of Radixon Group Pty. Ltd. and Rosetta Laboratories Pty Ltd. ICOM® logo is a registered trademark of Icom Incorporated (Japan) in Janan